


Acknowledgments

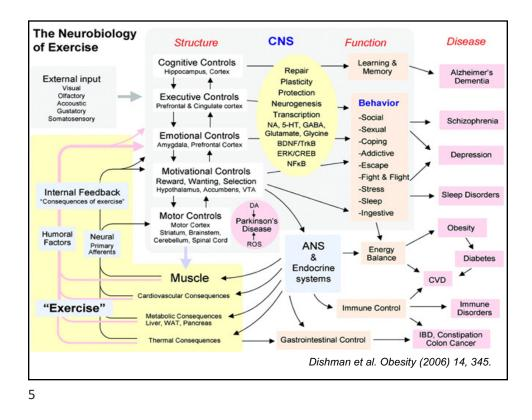
Takashi Tarumi, PhD, Japan Tsubasa Tomoto, PhD, UTSW Evan P. Pasha, PhD, UTSW Liu J, MD, PhD, UTSW, Kyle B. Womack, MD, UTSW Dana Mathews, MD, PhD, UTSW Diana R. Kerwin, MD, THPD Kan Ding, MD. UTSW Binu P. Thomas, PhD, UTSW Hanzhang Lu, PhD, JHU David C Zhu. Ph.D. MSU Linda S. Hynan, PhD, UTSW C. Munro Cullum , Ph.D. UTSW Benjamin Levine, MD, UTSW, THPD Karen M. Rodrigue, PhD, UTD Kristen M. Kennedy, PhD, UTD

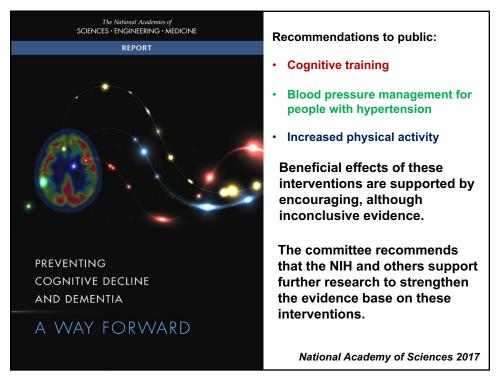


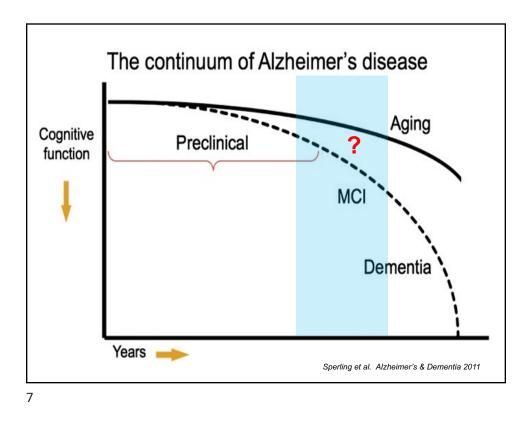
Turning Discovery Into Health

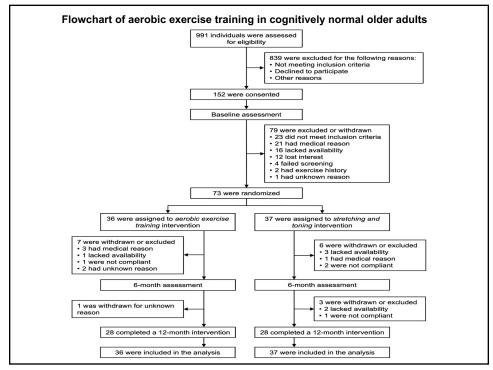
R01*AG*033106, R01HL102457, R01*AG*049749

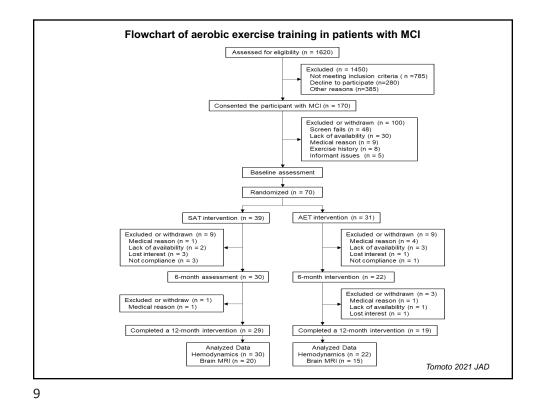


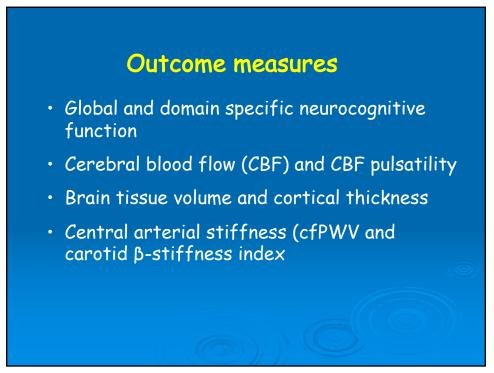




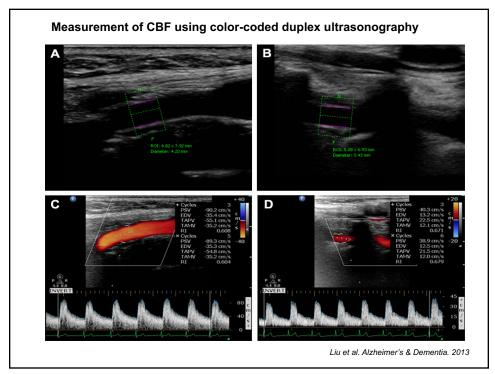


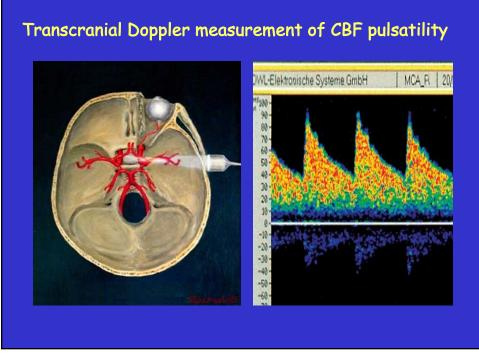


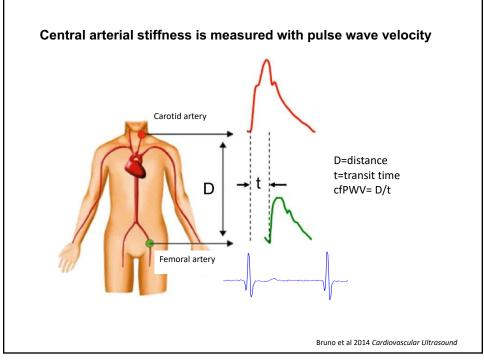


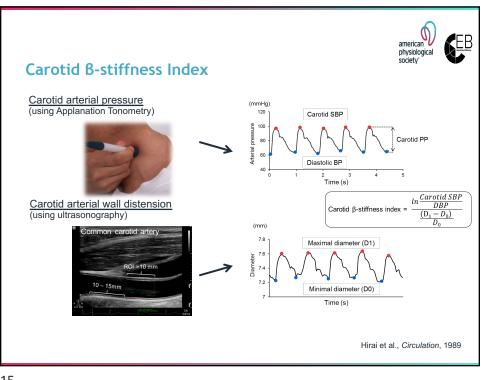




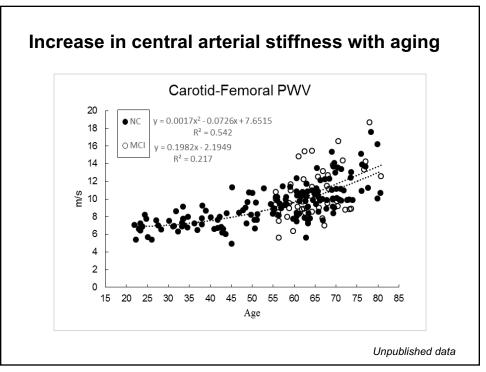


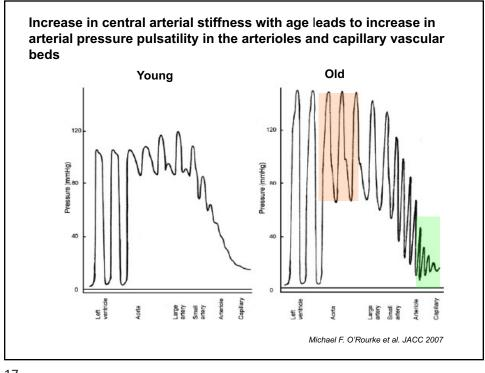


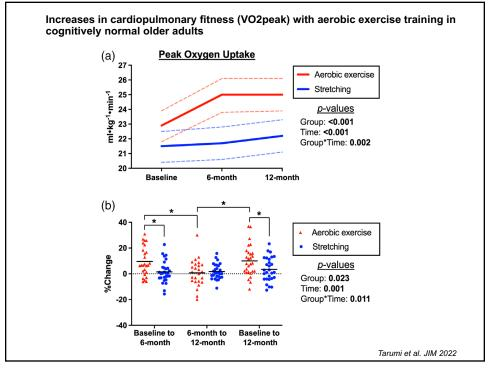


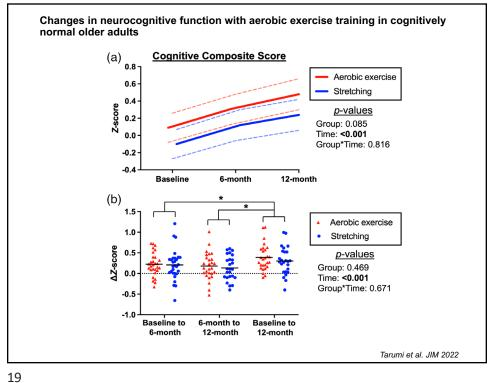




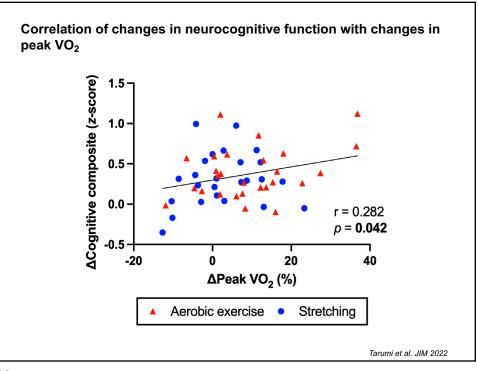












	Time	Aerobic exercise		Stretching		p values		
		EMM	(95% CI)	EMM	(95% CI)	Group	Time	Group* Time
Total brain volume	Baseline	70.4	(68.8–72.0)	71.2	(69.7–72.8)	0.400	<0.001	0.327
	12-month	69.7	(68.1–71.2)	70.7	(69.2–72.3)			
Hippocampal volume	Baseline	0.528	(0.507-0.548)	0.522	(0.502-0.541)	0.918	0.032	0.040
	12-month	0.518	(0.498-0.539) ^a	0.521	(0.501-0.541)			
Mean cortical thickness	Baseline	2.469	(2.447-2.491)	2.466	(2.445-2.487)	0.876	0.001	0.336
	12-month	2.444	(2.421-2.466)	2.452	(2.429-2.474)			
Prefrontal cortical thickness	Baseline	2.593	(2.568-2.619)	2.582	(2.557-2.607)	0.934	0.004	0.091
	12-month	2.566	(2.540-2.593)	2.575	(2.548-2.601)			
Entorhinal thickness	Baseline	3.403	(3.333-3.472)	3.309	(3.241-3.377)	0.171	0.292	0.069
	12-month	3.391	(3.319–3.463)	3.352	(3.280–3.423)			
Parahippocampal thickness	Baseline	2.794	(2.712-2.875)	2.725	(2.646–2.805)	0.265	0.273	0.710
	12-month	2.778	(2.695–2.860)	2.718	(2.636–2.799)			
Precuneus thickness	Baseline	2.387	(2.356-2.418)	2.382	(2.351-2.412)	0.913	0.001	0.699
	12-month	2.356	(2.323–2.388)	2.356	(2.324–2.389)			
Posterior cingulate thickness	Baseline	2.437	(2.402-2.472)	2.444	(2.41–2.479)	0.807	0.085	0.880
	12-month	2.423	(2.387-2.460)	2.428	(2.392-2.465)			
Precentral thickness	Baseline	2.532	(2.491-2.572)	2.538	(2.498-2.578)	0.873	<0.001	0.801
	12-month	2.497	(2.455–2.539)	2.499	(2.458–2.541)			
Pericalcarine thickness	Baseline	1.555	(1.516–1.594)	1.620	(1.582–1.657)	0.011	0.974	0.706
	12-month	1.551	(1.510-1.591)	1.623	(1.583-1.664)			

Changes in brain volume and cortical thickness after one-year AET and SAT in

